
The New York State School Report Card for Honeoye Elementary School in Honeoye Central School District

An Overview of Academic Performance



February 2000



The University of the State of New York
The State Education Department

March 6, 2000

THE UNIVERSITY OF THE STATE OF NEW YORK Regents of The University

| CARL T. HAYDEN, Chancellor, A.B., J.D. | . Elmira |
|--|-----------------|
| DIANE O'NEILL McGIVERN, Vice Chancellor, B.S.N., M.A., Ph.D. | . Staten Island |
| J. EDWARD MEYER, B.A., LL.B. | . Chappaqua |
| ADELAIDE L. SANFORD, B.A., M.A., P.D. | . Hollis |
| SAUL B. COHEN, B.A., M.A., Ph.D. | . New Rochelle |
| JAMES C. DAWSON, A.A., B.A., M.S., Ph.D. | . Peru |
| ROBERT M. BENNETT, B.A., M.S. | . Tonawanda |
| ROBERT M. JOHNSON, B.S., J.D. | . Lloyd Harbor |
| ANTHONY S. BOTTAR, B.A., J.D. | . Syracuse |
| MERRYL H. TISCH, B.A., M.A. | . New York |
| HAROLD O. LEVY, B.S., M.A. (Oxon.), J.D. | . New York |
| ENA L. FARLEY, B.A., M.A., Ph.D. | . Brockport |
| GERALDINE D. CHAPEY, B.A., M.A., Ed.D. | . Belle Harbor |
| RICARDO E. OQUENDO, B.A., J.D. | . Bronx |
| ELEANOR P. BARTLETT, B.A., M.A. | . Albany |
| ARNOLD B. GARDNER, B.A., LL.B. | . Buffalo |
| | |

President of The University and Commissioner of Education

RICHARD P. MILLS

Chief Operating Officer

RICHARD H. CATE

Deputy Commissioner for Elementary, Middle, Secondary and Continuing Education James A. Kadamus

Coordinator, Facilities, Management and Information Services

CHARLES SZUBERLA

Coordinator, Information, Reporting and Technology Services

MARTHA P. MUSSER

The State Education Department does not discriminate on the basis of age, color, religion, creed, disability, marital status, veteran status, national origin, race, gender, genetic predisposition or carrier status, or sexual orientation in its educational programs, services and activities. Portions of this publication can be made available in a variety of formats, including Braille, large print or audiotape, upon request. Inquiries concerning this policy of nondiscrimination should be directed to the Department's Office for Diversity, Ethics, and Access, Room 152, Education Building, Albany, N.Y.

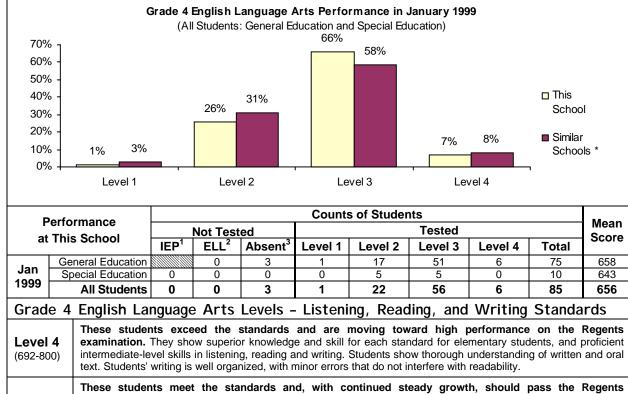
e-mail: RPTCARD@mail.nysed.gov

Please address all correspondence about this report that is not related to data corrections to:

School Report Card Coordinator Information, Reporting, and Technology Services Team Room 863 Education Building Annex New York State Education Department Albany, NY 12234

Grade 4

English Language Arts



Level 3 (645-691)

These students meet the standards and, with continued steady growth, should pass the Regents examination. They show knowledge and skill for each standard for elementary students, and show some intermediate-level skills in listening, reading and writing. Students show understanding of written and oral text. Students writing is generally focused and organized, with minor errors that do not interfere with readability.

Level 2 (603-644)

These students need extra help to meet the standards and pass the Regents examination. They show some knowledge and skill for each standard for elementary students, but none of the intermediate-level skills in listening, reading and writing. Students show partial understanding of written and oral text. Students' writing has some focus and basic organization and uses simple sentences and vocabulary. Errors sometimes interfere with readability.

Level 1 (455-602)

These students have serious academic deficiencies. They show no evidence of any proficiency in one or more of the elementary standards and incomplete proficiency in all three of the standards. Students show minimal understanding of written and oral text. Students' writing is brief, general, or uses repetitive statements, and reveals difficulty in organizing thoughts. Errors interfere with readability.

Performance of English Language Learners (ELL)

English language learners (ELL), formerly referred to as limited English proficient (LEP), are students for whom English is a second language. Schools assist these students in learning English so they can participate effectively in the academic program. ELL students without sufficient proficiency in English are not required to take the grade 4 ELA test. Their progress in learning English is measured, using standardized tests, and reported.

| Grade 4 | English Proficiency Below Effective Participation Level | Making Appropriate Progress |
|--------------|---|-----------------------------|
| January 1999 | 0 | 0 |

^{*} Similar Schools are schools grouped by district and student demographic characteristics. More information is on the School Profile page of this report. Further explanation is available at http://www.emsc.nysed.gov/repcrd2000/similar.html.

¹ These students with disabilities were exempt from this test because of their disability. This exemption is stated in their Individualized Educational Program (IEP).

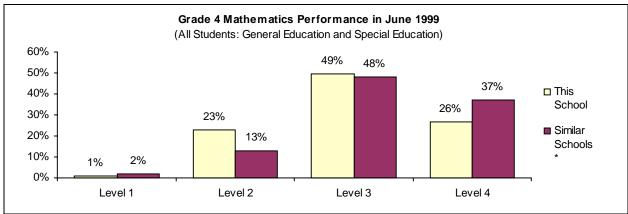
² These students were not required to take the grade 4 ELA test because they were English Language Learners (ELL) who performed below the 30th percentile on another appropriate English reading assessment. Other grade 4 ELL students must take this test.

³ These students were enrolled at the time of testing, but were not present to complete some part of the ELA assessment.

[#] To protect student confidentiality, the pound character (#) appears when fewer than five students in a group were tested. If fewer than five were tested in one subgroup, then counts appear only in the "All Students" category.

Grade 4

Mathematics



| | Performance | Counts of Students | | | | | | | | |
|----------------|---------------------------|--------------------|------------------|---------------------|---------|---------|---------------|---------|-------|-------|
| _ | at This School Not Tested | | Tested | | | | Mean Score | | | |
| at This School | | IEP ¹ | ELL ² | Absent ³ | Level 1 | Level 2 | Level 3 | Level 4 | Total | Score |
| | General Education | | 0 | 0 | 0 | 19 | 38 | 21 | 78 | 659 |
| June 1999 | Special Education | 0 | 0 | 0 | 1 | 1 | 5 | 2 | 9 | 654 |
| 1333 | All Students | 0 | 0 | 0 | 1 | 20 | 43 | 23 | 87 | 658 |

Grade 4 Mathematics Levels - Knowledge, Reasoning, and Problem Solving Standards

| Ci ddo i | Mathematics Levels Knowledge, Reasoning, and Froblem Solving Standards |
|--------------------------|---|
| Level 4 (678-810) | These students exceed the standards and are moving toward high performance on the Regents examination. They show superior knowledge and skill for each key idea for elementary students, and proficient knowledge and skills for each key idea for intermediate students. They work with decimals and use percentages; measure length, area, and volume; and apply concepts of probability. They analyze situations, explain reasoning, and draw conclusions. |
| Level 3 (637-677) | These students meet the standards and, with continued steady growth, should pass the Regents examination. They show knowledge and skill for each key idea for elementary students, and some knowledge and skills for each key idea for intermediate students. They have a basic understanding of real world data, use appropriate units of measure, and understand fundamentals of geometry. They can justify a reasonable solution. |
| Level 2 (602-636) | These students need extra help to meet the standards and pass the Regents examination. They show some knowledge and skill for each key idea for elementary students, but no knowledge and skills for the key ideas for intermediate students. They use basic mathematics facts, work with whole numbers, and identify units of measurement. They can use manipulatives to solve for an unknown. |
| Level 1 (448-601) | These students have serious academic deficiencies. They show no evidence of proficiency in one or more of the elementary key ideas and incomplete proficiency in all seven key ideas. They know some basic addition and subtraction, how to count to find answers, and understand that some events are more likely than others. |

^{*} Similar Schools are schools grouped by district and student demographic characteristics. More information is on the **School Profile** page of this report. Further explanation is available at http://www.emsc.nysed.gov/repcrd2000/similar.html.

431401-04-0001 March 06, 2000 2

¹ These students with disabilities were exempt from this test because of their disability. This exemption is stated in their Individualized Educational Program (IEP).

² These students were not required to take this test because they were English language learners (ELL) who perform below the 30th percentile on an appropriate English reading assessment and there was no test form available in their native language. Other ELL students must take this test, but may take an alternative language form if such is available.

³ These students were enrolled at the time of testing, but were not present to complete some part of this mathematics assessment.

[#] To protect student confidentiality, the pound character (#) appears when fewer than five students in a group were tested. If fewer than five were tested in one subgroup, then counts appear only in the "All Students" category.

School Profile

| Principal: | Mr. James Wo | Phone | e: (716)229-4132 | |
|-------------------------|-----------------------|----------------------|---|-------------------------------|
| Organization 1998-99 | | Sch | ool Staff ¹ (both full- and part-t | ime) |
| Grade Range | Student Enrollment | Count of Teachers | Count of Other Professionals | Count of Paraprofessionals |
| K-5 | 566 | 46 | 2 | 20 |

| 1997-98 School District-wide Total Expenditure per Pupil | \$8,153 |
|--|---------|
|--|---------|

| Student Enrollment | | | | | | | |
|--------------------|--------------|---------------------------------------|--------------|--|--|--|--|
| Grade Level | October 1998 | Grade Level | October 1998 | | | | |
| Pre-Kindergarten | 0 | Grade 7 | 0 | | | | |
| Kindergarten | 105 | Grade 8 | 0 | | | | |
| Grade 1 | 87 | Grade 9 | 0 | | | | |
| Grade 2 | 101 | Grade 10 | 0 | | | | |
| Grade 3 | 92 | Grade 11 | 0 | | | | |
| Grade 4 | 85 | Grade 12 | 0 | | | | |
| Grade 5 | 96 | Ungraded Elementary with Disabilities | 0 | | | | |
| Grade 6 | 0 | Ungraded Secondary with Disabilities | 0 | | | | |

| Student Demographics Used To | 1996-97 | | 1997-98 | | 1998-99 | |
|---------------------------------|---------|---------|---------|---------|---------|---------|
| Determine Similar School Groups | Count | Percent | Count | Percent | Count | Percent |
| English Language Learners | 0 | 0.0% | 1 | 0.2% | 2 | 0.4% |
| Eligible For Free Lunch | 57 | 11.0% | 49 | 9.4% | 58 | 10.3% |

| Schools | This school is in Similar Schools Group 13. All schools in this group are elementary level schools in school districts with average student needs in relation to district resource capacity. The schools in this group are in the lower range of student needs for elementary level schools in these districts. |
|---------|---|
|---------|---|

¹ Some district-employed staff serve in more than one school. These shared people are not reported here.

School Accountability Measures

The Regents expect schools to meet or exceed 90 percent on each benchmark shown here. Regulations require school districts to develop and implement local assistance plans (LAP) to bring every public school up to these levels. These plans must include activities to improve the performance of all students, including students with disabilities. LAP for district public schools are available for public review at the district office.

All students continuously enrolled from October until the date of State testing at this school are included in these measures. Students with disabilities are included¹. Also, schools with fewer than 20 students in a grade may combine results for three consecutive years to reduce the impact of small-population variability. Local school officials have this information.

English Language Arts Performance of Students in Grades 4 and 8 for 1998-99

| | Continuously Enrolled Students Required To Take State ELA Tests | | English Language I Reported Using Alternativ | | Benchmark | |
|---------|--|-----|--|-----|-------------|--|
| | Tested At Or Above Level 2 In English Language Arts | | English Language Making Proficiency Below Effective Satisfactor Participation Level Progress | | Percentage | |
| | (a) | (b) | (c) | (d) | (b+d)/(a+c) | |
| Grade 4 | 81 | 80 | 0 | 0 | 99% | |
| Grade 8 | | | | | NA | |

Mathematics Performance of Students in Grades 4 and 8 for 1998-99

| | Continuous | Benchmark | | |
|---------|------------|-----------------------------|------------|--|
| | Tested | At Or Above Level 2 In Math | Percentage | |
| | (a) | (b) | (b/a) | |
| Grade 4 | 84 | 83 | 99% | |
| Grade 8 | | | NA | |

Demonstrated Competency of Students in Grade 11 for 1998-99

| Competency Area | Grade 11 Enrollment June 1999 | Regents Level (higher) | RCT Level (lower) | Benchmark Percentage ² |
|--------------------|----------------------------------|---------------------------|----------------------|--------------------------------------|
| Alea | (a) | (b) | (c) | (b+c)/a |
| Reading | | | | NA |
| Writing | | | | NA |
| Mathematics | | | | NA |

431401-04-0001 March 06, 2000 4

¹ All students with disabilities who are enrolled in this school are included in these measures along with general education students, regardless of classroom environment and level of special education services. These calculations match those used to identify the schools farthest from State standards [potential schools under registration review (SURR)] and Title I schools that are making adequate yearly progress.

² The State data system does not separate these Grade 11 results based on duration of enrollment. Some schools with high mobility grade 11 populations may not have their LAP status correctly identified in this report. These numbers are, however, indicative of performance in all schools.

[#] To protect student confidentiality, the pound character (#) appears when there are fewer than five students in a grade tested or enrolled. If fewer than five English language learners were reported (English Language Arts Performance table), the counts are replaced by the pound character (#).